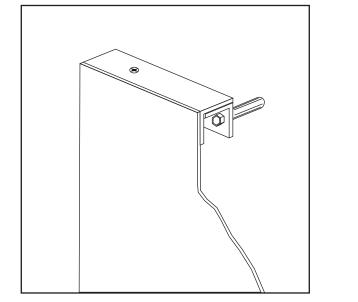
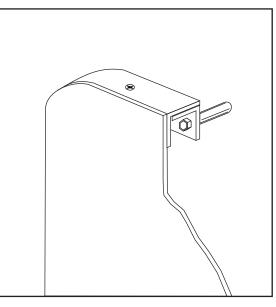
## Series 300-WM

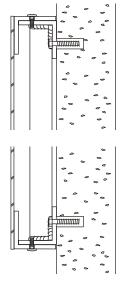
## Flush-faced Wall Mount Aluminum Panel Sign





Non-Illuminated Variable size, up to ~120" high and any length Variable shape, and depth .080" (min) flush aluminum or ACM face Baked 2-part acrylic polyurethane finish Concealed aluminum mounting frame





OBLIQUE VIEW

SECTION VIEW